

#### **ASSEMBLY INSTRUCTIONS**

**BROOKINGS COLLECTION** 

ITEM#: U093-30

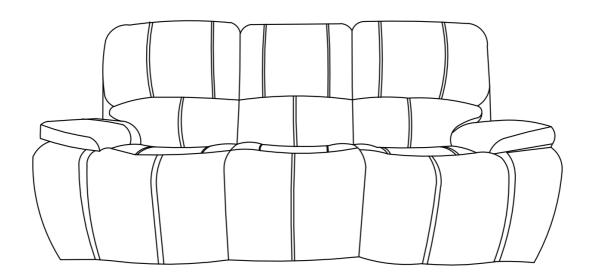
**DESCRIPTION**: BROOKINGS SOFA W/DUAL

**RECLINER** 

Thank you for purchasing this quality product. Be sure to check all packing materials carefully for small parts, which may have come loose during shipment. Identify and count all items and compare with the parts list shown below. It is recommended to have two people during assembling and to remove the back and base of the furniture out from the box.

# Please follow the drawings below to assemble the item

	Parts List		
NO.	DESCRIPTION	SKETCH	Q'TY
A	Seat		1 PC
В	Left Side Facing (LSF) backrest		1 PC
С	Middle backrest		1 PC
D	Right Side Facing (RSF) backrest		1 PC



All images shown are for illustration purpose only. Actual product may vary due to product enhancement.



### **ASSEMBLY INSTRUCTIONS**

**BROOKINGS COLLECTION** 

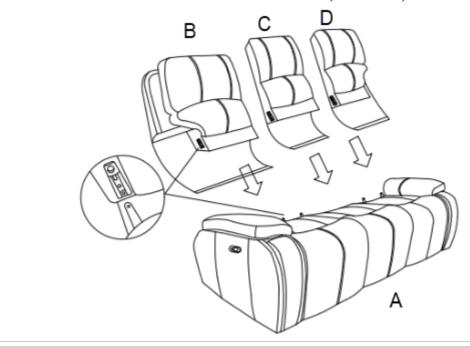
ITEM#: U093-30

**DESCRIPTION**: BROOKINGS SOFA W/DUAL

**RECLINER** 

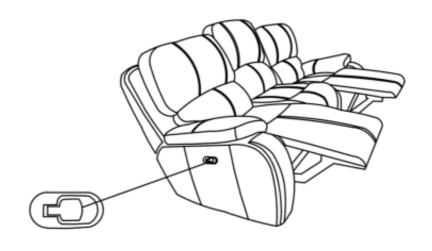
# Step 1:

Attach the LSF/middle/RSF backrests (B/C/D) to the seat (A).



# Step 2:

Open the footrest by pulling the handle.



Page 2 of 2

All images shown are for illustration purpose only. Actual product may vary due to product enhancement.